

Let's connect minds & create the future together



PRESENTING PAVILIONS

附

CYCLE 2 / MIDDLE







THE IMPORTANCE OF PAVILIONS

- Why do countries have pavilions at Expos?
- Why is it important?
- What opportunities do pavilions provide?










UNDERSTANDING PAVILIONS

As you explore the pavilions think about these three things:

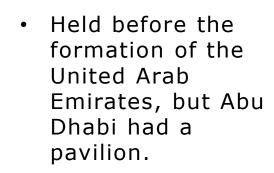
- Design: What was the inspiration?
- Significance: Are there any award winning features? Did it break new ground?
- Content: What was the focus? Past, present or future?







UAE PAVILION, 1970



 Design of the pavilion took two years. Symbolised the culture and growth of the Emirate at that time. YOUR PASSPORT TO EXPO

 Arabic coffee served to showcase Emirati hospitality.



UAE PAVILION, 1992

- First official participation of the UAE after its establishment.
- Drew inspiration from Al Jahili Fort.
- The UAE Pavilion showcased artefacts to highlight its rich history.
- Artefacts included replicas of prehistoric items dating back more than 3,000 years, like pot displays, copper swords, arrows and arches.
- Hessa Al-Ossaily, was the first Arab woman to be appointed as Commissioner General in a World Expo.

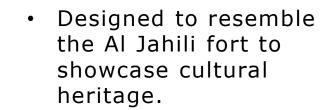


YOUR PASSPORT TO EXPO






UAE PAVILION, 2000



- Artisans made traditional artifacts such as containers, fishing nets and tools used for diving.
- Showcased the connection between the Emirates and the theme of Expo 2000: Man, Nature, Technology.
- Visited by approximately
 5 million people.

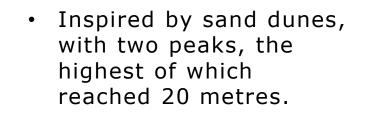


YOUR PASSPORT TO EXPO






UAE PAVILION, 2010



- Named as most popular international pavilion at Expo 2010. Volunteers played a critical role in showcasing Emirati values and culture.
- Highlighted cultural and environmental diversity and the UAE's success in achieving sustainable and cultural development.
- Taken apart, shipped and rebuilt in Manarat Al Saadiyat in Abu Dhabi.

YOUR PASSPORT TO EXPC

MAIN ACTIVITY



UAE PAVILION, 2015



- Won award for best exterior design and was commended for strong visitor experience.
- Curves of the walls inspired by sand dunes.
- Gave experience of walking the traditional narrow streets of the UAE.
- Reflected innovative solutions to produce safe and sufficient food.





CHOOSE ONE OF THE FOLLOWING

- 1. Using recycled materials, recreate one of the UAE's pavilions from a past World Expo
- Choose another important natural element in the UAE other than sand dunes and design a new pavilion

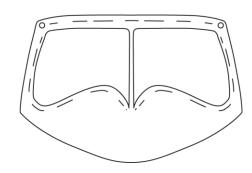
YOUR PASSPORT TO EXPO

- DIY for girls: Make your own UAE Burqa face cover
- 4. DIY for boys: Learn how to wear the Emirati Ghutra head wrap



DESIGN YOUR UAE BURQA

- 1. Colour the burga template using whatever colours you choose.
- 2. Cut out the burqa.
- 3. Use a hole punch to cut out the holes as indicated.
- 4. Measure out and cut a piece of elastic 30cm long.
- 5. Tie the ends of the elastic to the cut-out holes.





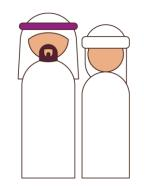
MAIN ACTIVITY



CLICK IMAGE TO PLAY VIDEO

HOW TO WEAR A GHUTRA

- There are many ways of wearing a Ghutra, a traditional UAE headscarf. The way someone wears a Ghutra may tell you where they are from.
- Research the different ways a Ghutra can be worn and create a display that could be used in a UAE pavilion.



MUSIC AND TOLERANCE

Explore

Book your school journeys to the world's greatest show

Four extraordinary educational journeys to explore at Expo 2020:

- The World of Opportunities
- The Universe in Motion
- The Sustainable Planet
- The Legacy of the UAE

To book tickets for your bespoke journeys, visit **schools.expo2020dubai.com/en/tickets**

